APRIL 2023
YEAR-OVER-YEAR COMPARISON

Augtin-Round Rock MSA

BASTROP, CALDWELL, HAYS, TRAVIS & WILLIAMSON COUNTIES

MEDIAN SALES PRICE

CLOSED SALES

AVERAGE DAYS ON MARKET







TOTAL SALES VOLUME

\$1.54 BILLION 29%





MEDIAN SALES PRICE






CLOSED SALES

AVERAGE DAYS ON MARKET



TOTAL SALES VOLUME



MONTHS OF INVENTORY



Patten Title Company has used reasonable efforts in collecting and preparing materials included here, due to the rapidly changing nature of the real estate marketplace and the law, and our reliance on information provided by outside sources, Patten Title Company makes no representation, warranty, or guarantee of the accuracy or reliability of any information provided here. Any legal or other information found on this page or at other sites to which we link, should be verified before it is relied upon.











A TRUE SOLUTIONS PARTNER ORIENTED

APRIL 2023 YEAR-OVER-YEAR COMPARISON

Travis Count

MEDIAN SALES PRICE

\$537,500

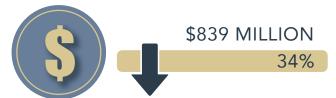
CLOSED SALES

1,167 SOLD

AVERAGE DAYS ON MARKET



TOTAL SALES VOLUME



MONTHS OF INVENTORY




MEDIAN SALES PRICE

AVERAGE DAYS ON MARKET



Williamson County

TOTAL SALES VOLUME



MONTHS OF INVENTORY



Patten Title Company has used reasonable efforts in collecting and preparing materials included here, due to the rapidly changing nature of the real estate marketplace and the law, and our reliance on information provided by outside sources, Patten Title Company makes no representation, warranty, or guarantee of the accuracy or reliability of any information provided here. Any legal or other information found on this page or at other sites to which we link, should be verified before it is relied upon.











A TRUE **SOLUTIONS PARTNER ORIENTED**

APRIL 2023 YEAR-OVER-YEAR COMPARISON

MEDIAN SALES PRICE

CLOSED SALES

AVERAGE DAYS ON MARKET







TOTAL SALES VOLUME

\$49 MILLION



MEDIAN SALES PRICE

CLOSED SALES

Caldwell County


AVERAGE DAYS ON MARKET







TOTAL SALES VOLUME







Patten Title Company has used reasonable efforts in collecting and preparing materials included here, due to the rapidly changing nature of the real estate marketplace and the law, and our reliance on information provided by outside sources, Patten Title Company makes no representation, warranty, or guarantee of the accuracy or reliability of any information provided here. Any legal or other information found on this page or at other sites to which we link, should be verified before it is relied upon.











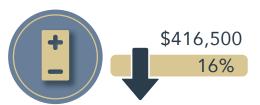
A TRUE **SOLUTIONS PARTNER ORIENTED**

APRIL 2023
YEAR-OVER-YEAR COMPARISON

MEDIAN SALES PRICE

CLOSED SALES


AVERAGE DAYS ON MARKET







TOTAL SALES VOLUME



MONTHS OF INVENTORY



Patten Title Company has used reasonable efforts in collecting and preparing materials included here, due to the rapidly changing nature of the real estate marketplace and the law, and our reliance on information provided by outside sources, Patten Title Company makes no representation, warranty, or guarantee of the accuracy or reliability of any information provided here. Any legal or other information found on this page or at other sites to which we link, should be verified before it is relied upon.







PARTNER



