JANUARY 2023 YEAR-OVER-YEAR COMPARISON

MEDIAN SALES PRICE

**CLOSED SALES** 

**AVERAGE DAYS ON MARKET** 







**TOTAL SALES VOLUME** 

\$917 MILLION

MONTHS OF INVENTORY



MEDIAN SALES PRICE






CLOSED SALES

AVERAGE DAYS ON MARKET



TOTAL SALES VOLUME



MONTHS OF INVENTORY

















**PARTNER** 

**ORIENTED** 

**JANUARY 2023** YEAR-OVER-YEAR COMPARISON

Traviz County

MEDIAN SALES PRICE

**CLOSED SALES** 

**AVERAGE DAYS ON MARKET** 








**TOTAL SALES VOLUME** 

\$492 MILLION



- Williamson County

MEDIAN SALES PRICE

**CLOSED SALES** 

AVERAGE DAYS ON MARKET







TOTAL SALES VOLUME





















**PARTNER** 

**ORIENTED** 

**JANUARY 2023** 

YEAR-OVER-YEAR COMPARISON

MEDIAN SALES PRICE

AVERAGE DAYS ON MARKET







**TOTAL SALES VOLUME** 

\$24 MILLION



MEDIAN SALES PRICE

**CLOSED SALES** 

· Caldwell County

AVERAGE DAYS ON MARKET







TOTAL SALES VOLUME









Real Vitle Solution











**SERVICE** 

**ORIENTED** 

JANUARY 2023 YEAR-OVER-YEAR COMPARISON

MEDIAN SALES PRICE

**CLOSED SALES** 


AVERAGE DAYS ON MARKET







TOTAL SALES VOLUME



MONTHS OF INVENTORY















